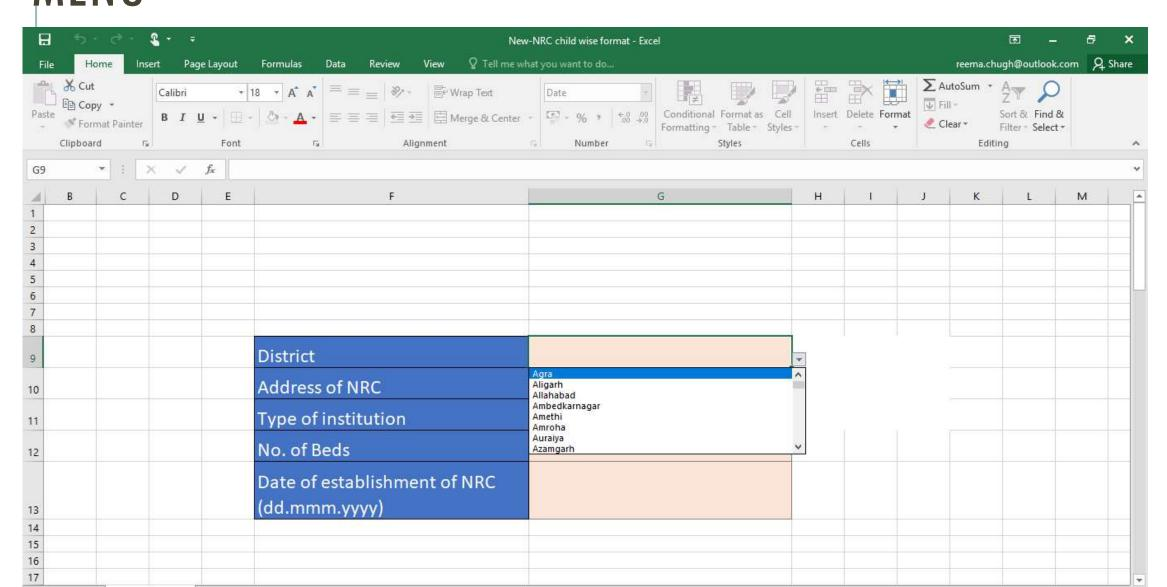
# INSTRUCTIONS FOR FILLING IN THE CHILD WISE TRACKING DATASHEET

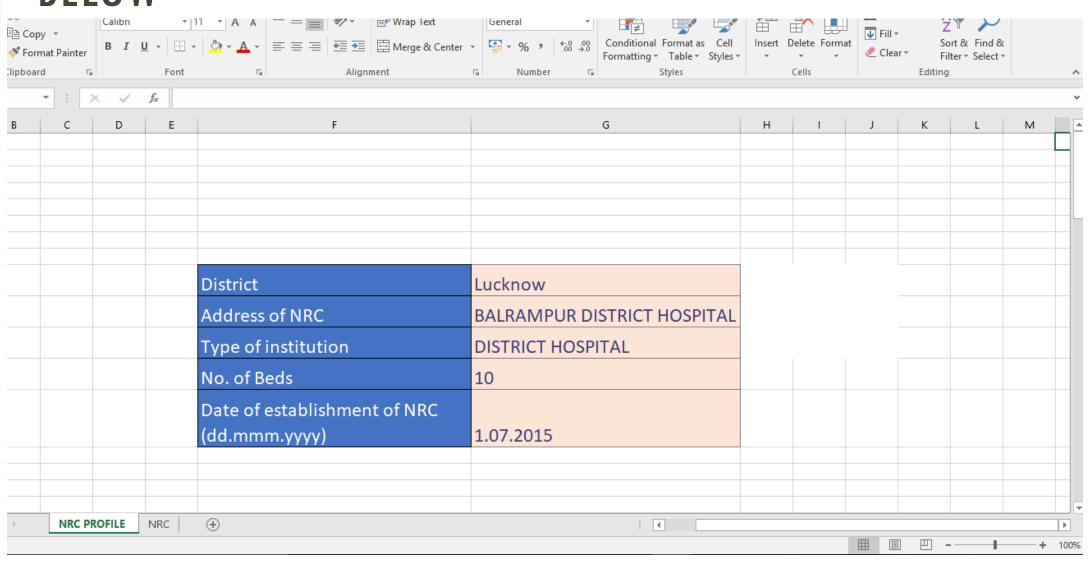
# SHEET 1: BASIC PROFILE OF NRC

District	
Address of NRC	
Type of institution	
No. of Beds	
Date of establishment of NRC	
(dd.mmm.yyyy)	

# SELECT NAME OF THE DISTRICT FROM THE DROP DOWN MENU

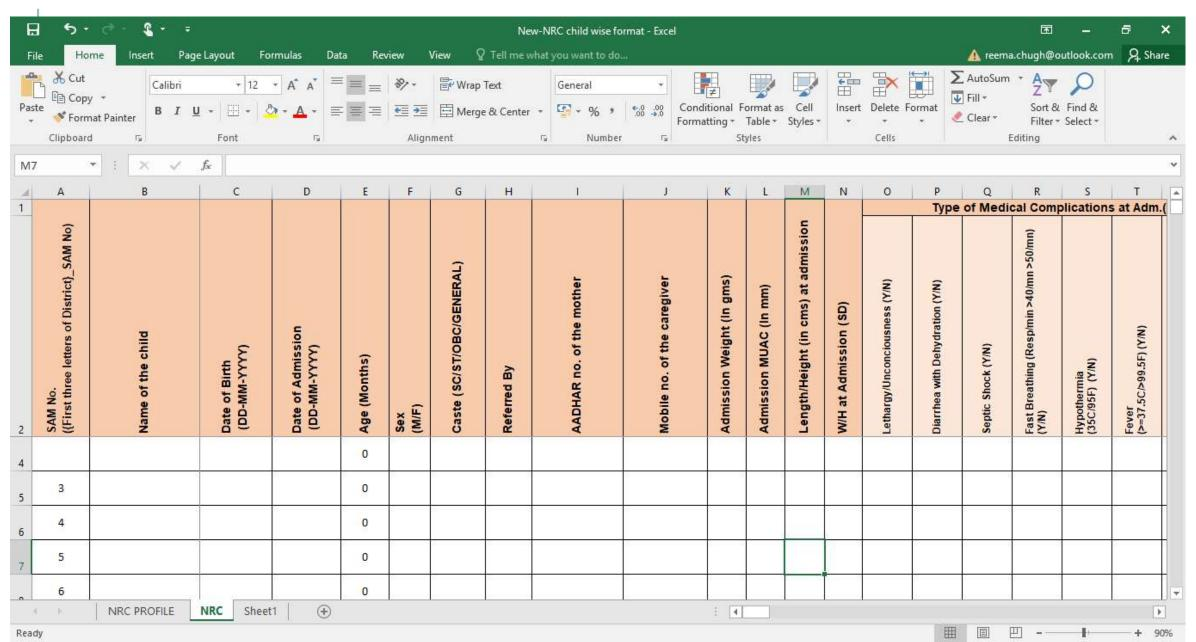


# FILL IN OTHER DETAILS AS PLAIN TEXT AS SHOWN BELOW



# SHEET 2: CHILD WISE TRACKING

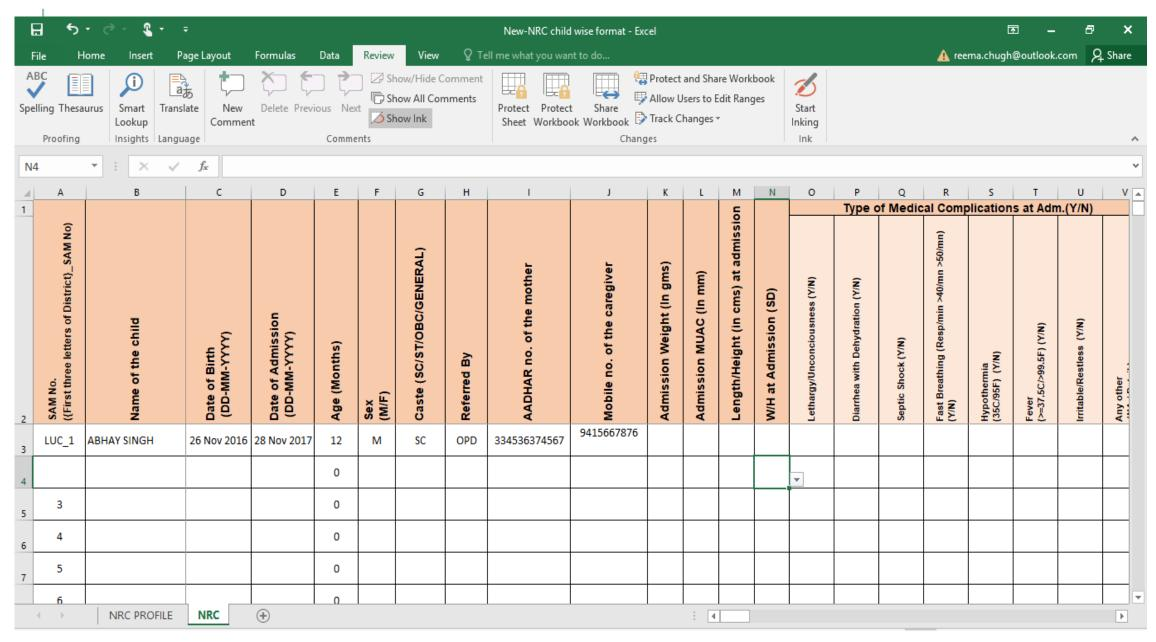
# THE DATA SHEET WILL LOOK LIKE THIS



#### **COLUMNS 1- 10, ARE RELATED TO BASIC CHILD PROFILE**

HEADING	HOW TO FILL	HOW IT WILL APPEAR				
SAM No.	SAM no. should include  First three letters of District, followed by _ and then SAM No	LUC_001				
Name of the child	Complete name of the child	ABHAY SINGH				
Date of Birth	The format (DD-MM-YYYY)	26-11-2016				
Date of Admission	The format (DD-MM-YYYY)	28-11-2017				
Age (Months)	This is an automatically calculated figure	12				
Sex	Specify as M/F. Select from drop down list	M				
Caste	Specify as (SC/ST/OBC/GENERAL). Select from drop down list	SC				
Referred By	Select from the drop down menu (ASHA, AWW, OPD, RBSK, SELF)	OPD				
AADHAR no. of the mother	This is a 12 digit no. make sure to enter all 12 digits	334536374567				
Mobile no. of the caregiver	This should be a 10 digit no. in case the mother's mobile no. is not available add father's or any other family members mobile no.	9415667876				

#### DATA ENTRY IN FIRST 10 COLUMN



#### COLUMNS 11-14- CHILD ADMISSION ANTHROPOMETRIC DETAILS

L3		▼ : × ✓	f <sub>sc</sub> 11.3	3																		~
4	Α	В	С	D	E	F	G	Н	I	J	K		М	N	0	Р	Q	R	S	Т	U	V
1													- E			Type of Medical Complication			lication	ns at Adm.(Y/N)		
2	SAM No. {{First three letters of District}_SAM No)	Name of the child	Date of Birth (DD-MM-YYYY)	Date of Admission (DD-MM-YYYY)	Age (Months)	Sex (M/F)	Caste (SC/ST/OBC/GENERAL)	Referred By	AADHAR no. of the mother	Mobile no. of the caregiver	Admission Weight (In gms)	Admission MUAC (in mm)	Length/Height (in cms) at admissio	W/H at Admission (SD)	Lethargy/Unconciousness (Y/N)	Diarrhea with Dehydration (Y/N)	Septic Shock (Y/N)	Fast Breathing (Resp/min >40/mn >50/mn) (Y/N)	Hypothermia (35C/95F) (Y/N)	Fever (>=37.5C/>99.5F) (Y/N)	Irritable/Restless (Y/N)	Any other
3	LUC_1	ABHAY SINGH	26 Nov 2016	28 Nov 2017	12	М	SC	OPD	334536374567	9415667876	5600	11.3	72	-3/								
4					0																	
5	3				0																	
6	4				0																	
7	5				0																	
	6				0																	
		HEADIN	10					- 11	OW TO F							- 11	<b>0</b> W/	IT \A/I	1 1 A I	DEA	D	

HEADING	HOW TO FILL	HOW IT WILL APPEAR
Admission weight	Record weight in grams	5600
Admission MUAC	Record the MUAC in cm	11.3
Length / height at Admission	Record length/height in cm	72
W/H at admission	Select from the drop down list (-1,-2,-3, -4)	-3

The sheet is colour coded and will automatically indicate if the child is SAM or not. Red indication in MUAC and W/H score suggests child is SAM

#### **COLUMNS 15-23- MEDICAL COMPLICATION DETAILS**

Lethargy/Unconciousness (Y/N)

Diarrhea with Dehydration (Y/N)

Septic Shock (Y/N)

Fast Breathing (Resp/min >40/mn >50/mn) (Y/N)

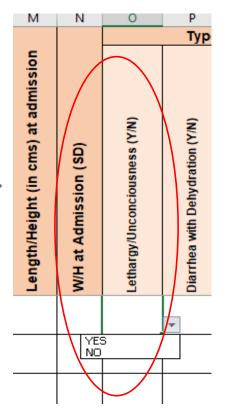
Hypothermia (35C/95F) (Y/N)

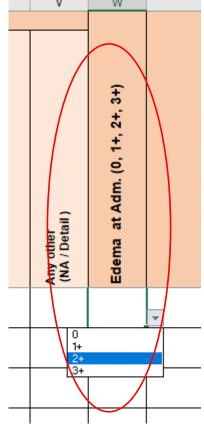
Fever (>=37.5C/>99.5F) (Y/N)

Irritable/Restless (Y/N)

Any other (NA / Detail )

Record as
YES or NO,
SELECT =
FROM THE
DROP
DOWN LIST

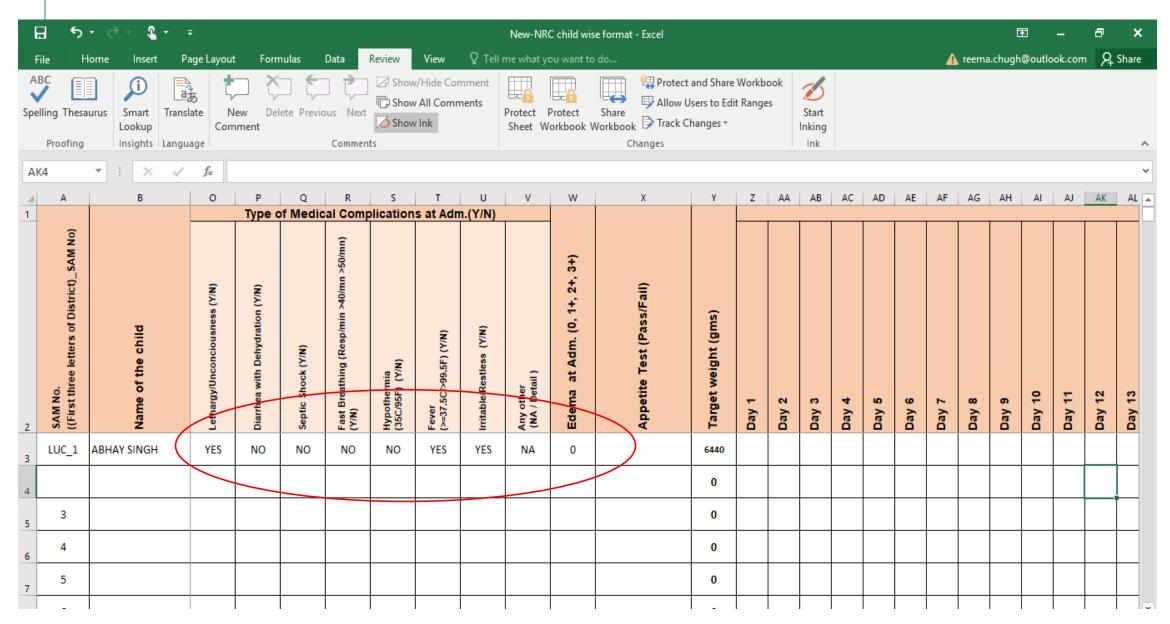




Edema at Adm. (0, 1+, 2+, 3+)

Record as 0, 1+, 2+, 3+ SELECT FROM THE DROP DOWN LIST

# FILLED FORM COLUMN 15-22



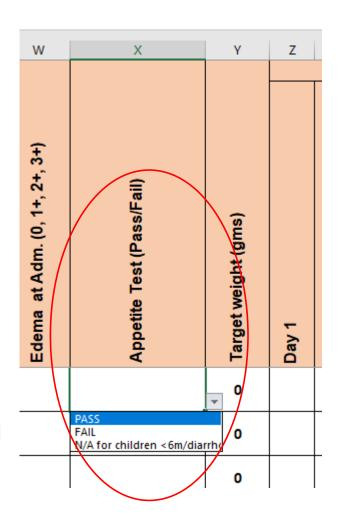
#### **COLUMNS 24-53**

#### APPETITE TEST, TARGET WEIGHT GAIN AND DAILY WEIGHT GAIN

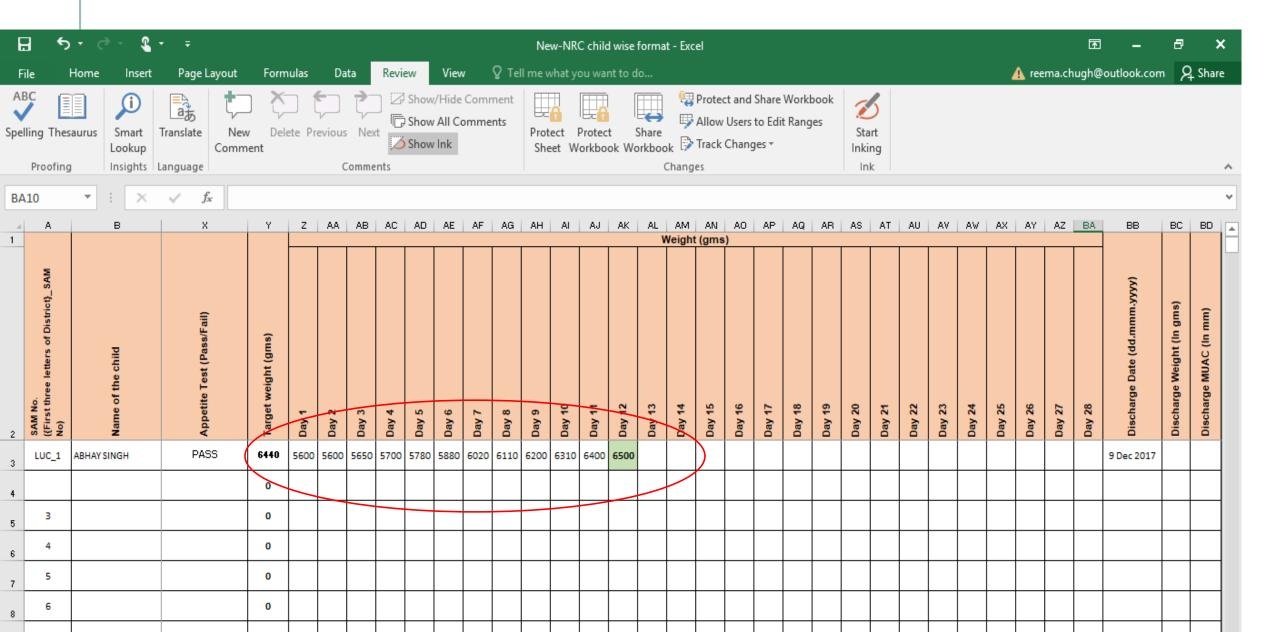
**APPETITE TEST** -Record as PASS, FAIL, NA, SELECT FROM THE DROP DOWN LIST

**TARGET WEIGHT GAIN** – This is automatically calculated based on admission weight, do not enter anything in this

DAILY WEIGHT GAIN – This is to be entered daily soon after weighing the children. The weight is to be recorded in grams. These are colour coded the moment child will reach his/her target weight gain the sheet column will automatically turn green. There are 28 columns for entering daily weight gain as a child can be admitted to NRC for a maximum of 28 days.



# DAILY WEIGHT GAIN ENTRY



#### **COLUMNS 54-59: DISCHARGE DETAILS**

DATE OF DISCHARGE —The format (DD-MM-YYYY)- 9-12-2017

**DISCHARGE WEIGHT**—Record weight in grams — 6500g

**DISCHARGE MUAC**— Record MUAC in cm — 11.6cm

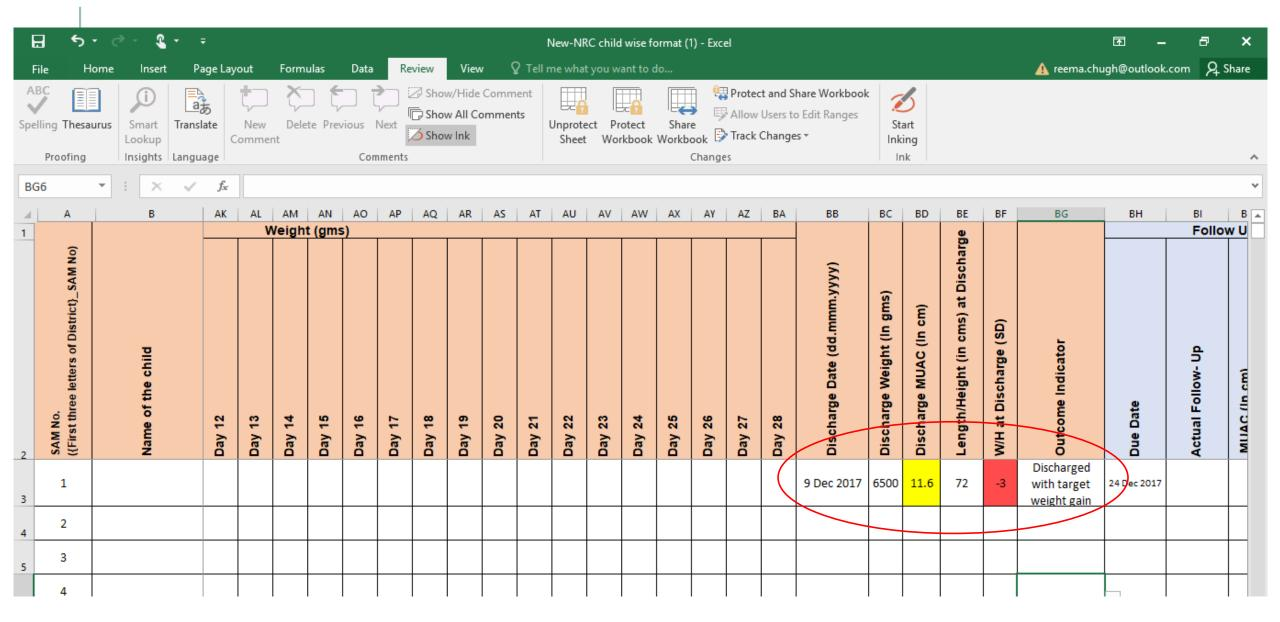
DISCHARGE LENGTH/HEIGHT- Record length/height in cm - 72cm

W/H AT DISCHARGE - Select from the drop down list (-1,-2,-3, -4): -3SD

**OUTCOME INDICATOR** - Select from the drop down list (Discharge with target weight gain, Discharge with partial weight gain, defaulter, death, medical transfer, non responder) - **Discharge with target weight gain** 

MUAC & W/H SCORE is column are colour coded to indicate severity of malnutrition at time of discharge

#### **COLUMNS 54-59: DISCHARGE DETAILS**



### **COLUMN 60-85: FOLLOWUP DETAILS**

Due Date: This is automatically calculated based on date of discharge: 24-12-2017

**Actual Follow- Up:** This is to be entered in dd/mmm/yy format. Please enter the date on which child actually comes for the follow up visit: 30-12-2017

MUAC (In cm): Record MUAC in cm, measured on 1st FU visit: 11.6cm

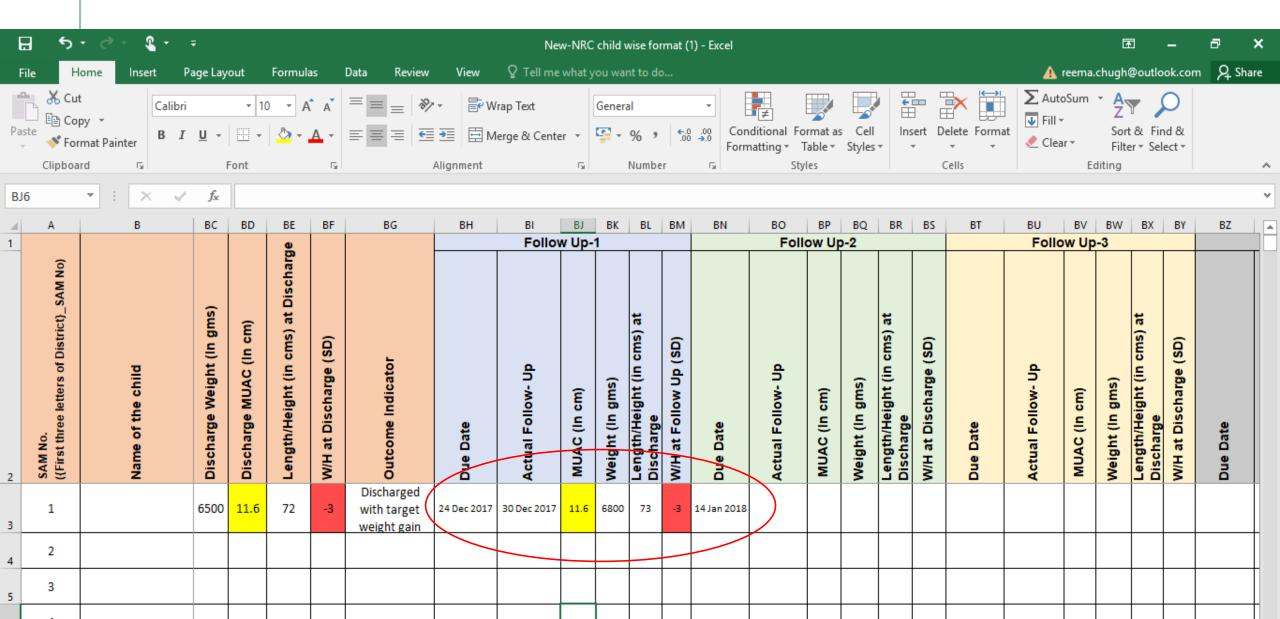
Weight (In gms): Record weight in grams, measured on 1st FU visit: 6800g

Length/Height (in cms): Record length in cm, measured on 1st FU Visit: 73cm

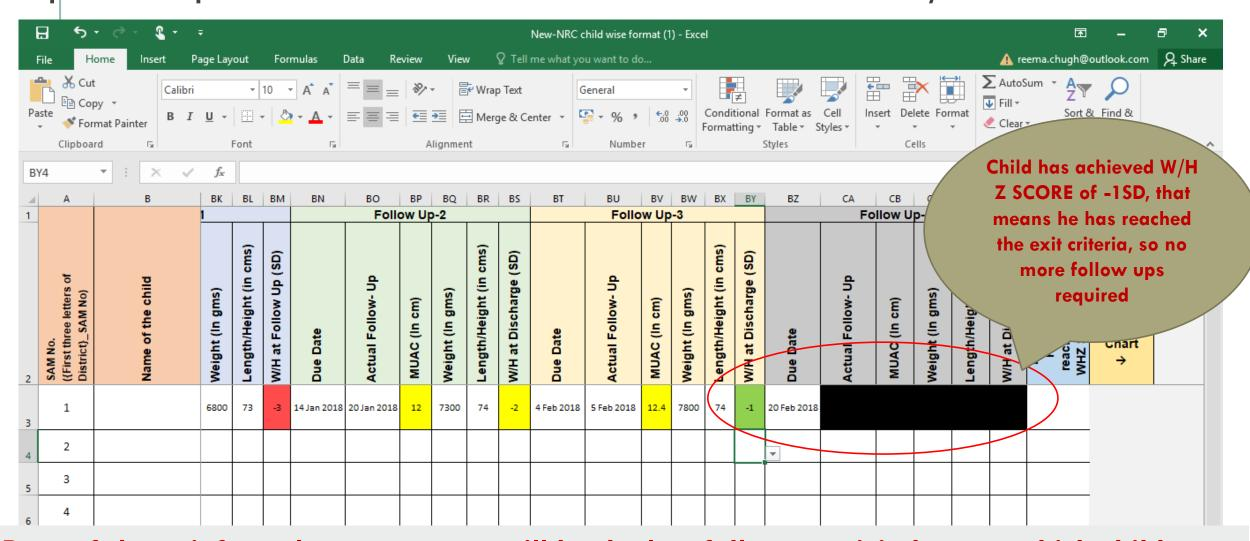
W/H at Follow Up (SD): Select from drop down list, calculated based on weight and height measurement on 1st FU visit: -3SD

SIMILARLY FILL IN THE DATA FOR SUBSEQUENT FOLLOW UP VISITS. THE MOMENT CHILD WILL REACH THE PROGRAMME EXIT CRITERIA i.e. MUAC = 12.5 cm or W/H score > -1 SD. THE DATA SHEET WILL NOT PERMIT FURTHER ENTRY .

# **COLUMN 60-85: FOLLOWUP DETAILS IN DATASHEET**



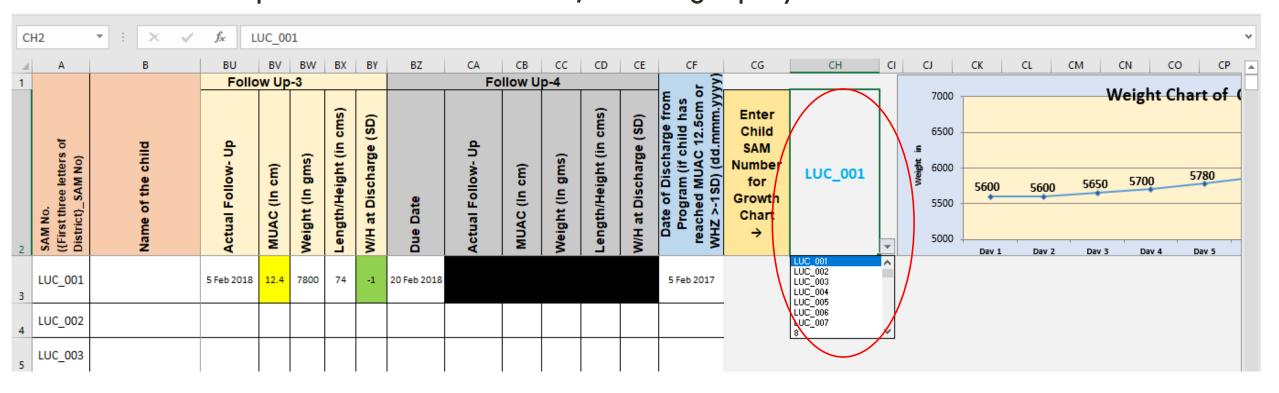
In case a child reaches the exit criteria in 3<sup>rd</sup> follow up, then no more follow ups are required for this child. The sheet will automatically become black



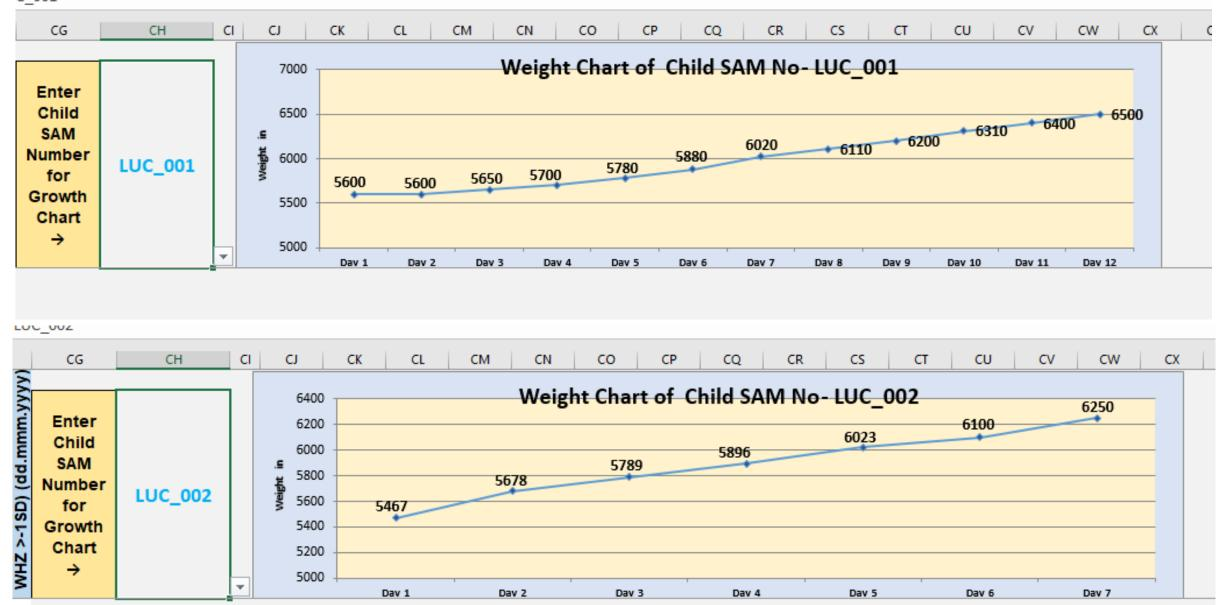
Date of the exit from the programme will be the last follow up visit date on which child reached either MUAC =12.5cm or W/H Z Score >-1 SD, which in this case is 5-2-2017

# DAILY WEIGHT GAIN PLOT

- √This is automatically generated in the datasheet based on daily weight entries.
- Weight gain plot of one child can be seen at a time
- √ To check the weight gain progress of the child click on the column showing SAM ID
  (COLUMN CH)
- √ From the drop down list select the ID, whose graph you wish to see

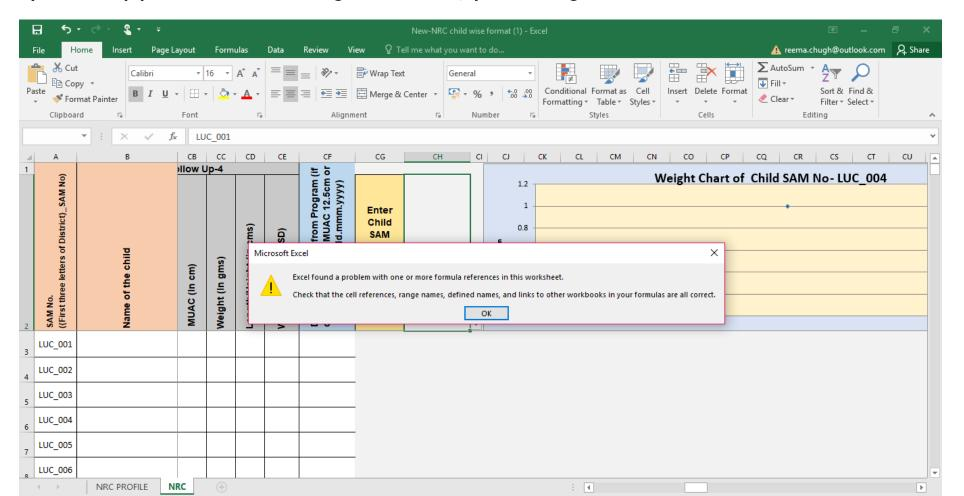


#### SAMPLE WEIGHT GAIN PLOTS



# **ERROR MESSAGE**

- Sometime while selecting child's id for growth chart an error message may appear due to datasheet being empty initially. However on a repeat selection of the same ID, the child's growth chart will appear as desired.
- An error may also appear while saving the sheet, please ignore and click 'ok'.



## GENERAL INSTRUCTIONS

- >Always save the file after entering data for a child/ for a day
- >Keep a backup of the saved file in a pendrive on daily basis so that data is accessible even if computer becomes non functional
- > Shared the complete record of a month with state on the last date of everymonth
- Continue entry in the same file even after sharing the file with the state. Maintain continuity in entering the data as it is done in case of NRC register.
- Once completely in place, this will replace NRC register from use
- In case of any query, please contact
- Ms. Reema Chugh (7982863439/9953642436)
- Mr. Abhishek (8077757526/9045112244)